

E9W278-		-	_
base number	Color	Finish	Lens
	Temperature	Options	Options

1.To build a product code in our configurator select the specify button on the base model # product page

2. To build a manual product code on this datasheet choose from the options listed below in blue font and add the suffix to the base model #

### **GENERAL**

Series: Tetra	
Subseries: Tetra Applique	
Brand: Platek	
Division: Exterior	
Mounting Type: Surface	
Mounting Location: Wall	
Subcategory: Wall Effect	

Division: Exterior
Mounting Type: Surface
Mounting Location: Wall
Subcategory: Wall Effect
PHYSICAL
Shape: Rectangle
Length (mm): 60
Length (in): 2 <sup>3</sup> / <sub>8</sub>
Height (mm): 380
Depth (mm): 225
Height (in): 14 <sup>15</sup> / <sub>16</sub>
Depth (in): 8 $\frac{7}{8}$
Light Distribution: Direct
Weight (kg): 6
Weight (lbs): 13.2
Screws: A4 stainless steel
Diffuser: Clear tempered glass
Fixture Finish: BLK / WHI / GRY / COR / ANT / BRZ
Fixture Material: Extruded Aluminum

### **ELECTRICAL**


Lamp Type: LED
Input Wattage (W): 11
Total Output Wattage (W): 9
Dimming: Non-Dimming / Phase Dimming (120vac Only)
Driver Included: Yes
Driver Location: Integrated
Driver Type: Constant Current - Universal
Driver Class: Class 2
Input Voltage (V): 120 - 277
Constant Current (MA): 350
Upon Request: (Not included - see components [IP65 or higher enclosure to be supplied by others]) Remote: 0-10Vdc dimming

### LED

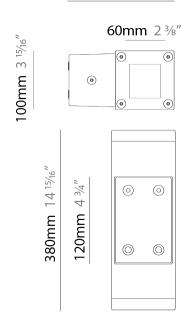
Bug Rating: B1 U0 G0

Color Temperature (°K): 3000 / 4000
Max. Delivered Lumen (lm): 750 - 955
Nominal Lumen (lm): 1260 / 1305
CRI: >80 CRI
Lamp Life (hrs): 60000
OPTICAL
Optic°: Single Emission
Beam Angle: 9 / 44 / ELL
RATINGS AND CERTIFICATIONS
Certified By: Certified for North American Standards
IP rating: IP65
IK Rating: IK07





225mm 8 7/8"

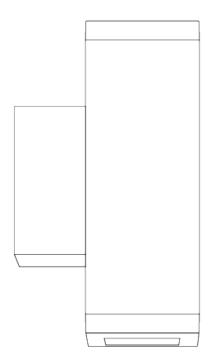






E9W278-

PROJECT	
ТУРЕ	
SPECIFIER	
QUANTITY	
DATE	









E9W301		_	-
base number	Color	Finish	Lens
	Temperature	Options	Options

1.To build a product code in our configurator select the specify button on the base model # product page

2. To build a manual product code on this datasheet choose from the options listed below in blue font and add the suffix to the base model #

### GENERAL

Series: Tetra	
Subseries: Tetra Applique	
Brand: Platek	
Division: Exterior	
Mounting Type: Surface	
Mounting Location: Wall	
Subcategory: Wall Effect	

Brand. Flater
Division: Exterior
Mounting Type: Surface
Mounting Location: Wall
Subcategory: Wall Effect
PHYSICAL
Shape: Rectangle
Length (mm): 36
Length (in): $1^{\frac{7}{16}}$
Height (mm): 210
Depth (mm): 135
Height (in): 8 <sup>1</sup> / <sub>4</sub>
Depth (in): 5 <sup>5</sup> / <sub>16</sub>
Light Distribution: Direct
Weight (kg): 2
Weight (lbs): 4.4
Screws: A4 stainless steel
Diffuser: Clear tempered glass
Fixture Finish: BLK / WHI / GRY / COR / ANT / BRZ
Fixture Material: Extruded Aluminum

ELECTRICAL	
Lamp Type: LED	
Input Wattage (W): 3.9	
Total Output Wattage (W): 3	
Dimming: Non-Dimmable	
Driver Included: Yes	
Driver Location: Integrated	
Driver Type: Constant Current - 120Vac	
Driver Class: Class 2	
Input Voltage (V): 120	
Constant Current (MA): 350	
LED	
Color Temperature (°K): 3000 / 4000	
Max. Delivered Lumen (lm): 290 - 385	
Nominal Lumen (lm): 420 / 435	

LED
Color Temperature (°K): 3000 / 4000
Max. Delivered Lumen (lm): 290 - 385
Nominal Lumen (lm): 420 / 435
CRI: >80 CRI
Lamp Life (hrs): 60000
OPTICAL

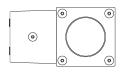
Lamp Life (hrs): 60000
OPTICAL
Optic°: Single Emission
Beam Angle: 13 / 44
RATINGS AND CERTIFICATIONS
Certified By: Certified for North American Standards
IP rating: IP65
IK Rating: IK07
Bug Rating: B1 U0 G0

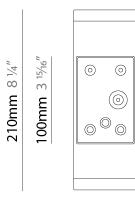
PROJECT		
TYPE		
SPECIFIER		
QUANTITY		
DATE		



135mm 5 5/16"

36mm 1 7/16"



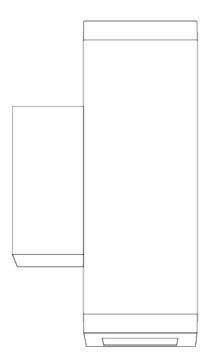






E9W301-

PROJECT	
ТУРЕ	
SPECIFIER	
QUANTITY	
DATE	









### **TETRA**

### **Fixture Finish**













**Digital:** Not all screens are calibrated the same, and therefore, colors will appear differently between screens. **Physical:** When texture is involved, there will be variations in color, character and tone within a product series and between product families.





### **TETRA**

## **LEGEND**

	war s				special LED (upon request) PGR_PGRW_tunable
<u></u>	floor-mounted	Á	pivotable	⊛	special LED (upon request) RGB, RGBW, tunable, gold+, meat+, art+, fashion+
7	wall and ceiling: recessed and surface mounted	S	rotating	0	warm dim / natural dimming LED
$\uparrow$	ceiling-mounted and wall-mounted	Œ	illuminate tilted	0	rechargeable battery powered
$\rightarrow$	wall-mounted	T	color of suspension cable	JH60	fixture with natural vivid LED (upon request)
Y	omni-directional light distribution	<b>←</b> …	length of suspension cable	CRI	color rendering index
À	direct light distribution		reflector degree selection	(K)	color temperature
	direct/indirect light distribution	s s	super spot	(LM)	lumen (luminous flux)
Y	indirect light distribution	*	lens	₩)	efficacy (lumens per watt)
	asymmetric light distribution	8	lens pack	UGR	Unified Glare Rating (UGR) range from 5-40
	aura light distribution	0	shine ring	**	marine grade (AISI 316 stainless steel)
R	round wall or ceiling cut-out	0	integrated shine ring with diffuser	3	walk on
Z)	square wall or ceiling cut-out		free individual colors 01-29	<b>②</b>	drive on
<b>€</b> €	the supplied jig specifies the cutout dimensions	Ċ	individual colors: 00 (free of charge), 01-25 (extra charge)	DSC	Dark Sky Compliance
<b>□</b> **	minimum distance (meters) lamp - object	<b>•</b>	luminaire part to be colored (F1)	Ġ	Americans with Disabilities Act (less than 4" off the wall located between 27"-84" from floor)
$\hat{\pm}$	recessed depth		luminaire part to be colored (F2)		lamp protected against explosion
1	ceiling thickness in mm		luminaire part to be colored (F3)		blown glass using traditional methods by master glass blower
1	ceiling thickness selection		luminaire part to be colored (F4)	<b>(</b> )	acoustic material
	dimmable DP (phase), DV (0-10V), DD (dali), DS (step-dim)	•	luminaire part to be colored (F5)		protection class I, protection insulation
<b>₽</b>	included or excluded LED driver/transformer/ control gear	•	color of 3-circuit adaptor		protection class II, protection insulation
8	separately switchable	$\odot$	indirect diffuser	. <b>(II</b> )	ETL Certified to UL and CSA Standards
<b>9</b>	sensor	O	direct diffuser	շ <b>(Մ</b> ) սո	UL Certified to UL and CSA Standards
	remote control	(3)	ball-proof (upon request)	<b>(B</b> )	CSA Certified to UL and CSA Standards
J	available upon request	0	accessory	<b>(Z</b> )	Certified for North American Standards

### **IP RATING**

IP20	protected against ingress of solid bodies greater than 12.5mm (finger)
IP33	protected against ingress of solid bodies greater than 2.5mm protected against sprays of water up to 60 degrees from the vertical (rain)
IP40	protected against ingress of solid bodies greater than 1mm (wire) no protection against the ingress of moisture
IP43	protected against ingress of solid bodies greater than 1mm (wire) protected against sprays of water up to 60 degrees from the vertical (rain)
IP44	protected against ingress of solid bodies greater than 1mm (wire) protected against water splashed from all directions
IP54	protected against limited ingress of dust (wet rooms/covered outdoor areas) protected against water splashed from all directions
IP65	protected against ingress of dust protected against jets of water
IP66	protected against ingress of dust protected against powerful jets of water or heavy seas
IP67	protected against ingress of dust protected against immersion of water between 15cm - 1m for 30 minutes
IP68	protected against ingress of dust protected against immersion of water under pressure for long periods

### **IK RATING**

above the surface)

IK02	protected against 0.2 joules impact (equivalent to 0.25kg mass dropped from 80mm above the surface)
ІКОЗ	protected against 0.35 joules impact (equivalent to 0.25kg mass dropped from 140mm above the surface)
IK04	protected against 0.5 joules impact (equivalent to 0.25kg mass dropped from 200mm above the surface)
IK05	protected against 0.7 joules impact (equivalent to 0.25kg mass dropped from 280mm above the surface)
IK06	protected against 1 joules impact (equivalent to 0.25kg mass dropped from 400mm above the surface)
IK07	protected against 2 joules impact (equivalent to 0.5kg mass dropped from 400mm above the surface)
IK08	protected against 5 joules impact (equivalent to 1.7kg mass dropped from 300mm above the surface)
IK09	protected against 10 joules impact (equivalent to 5.0kg mass dropped from 200mm above the surface)

protected against 20 joules impact (equivalent to 5.0kg mass dropped from 400mm above the surface)

protected against 0.14 joules impact (equivalent to 0.25kg mass dropped from 56mm